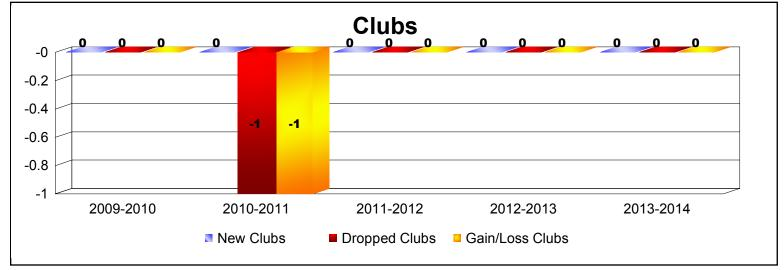
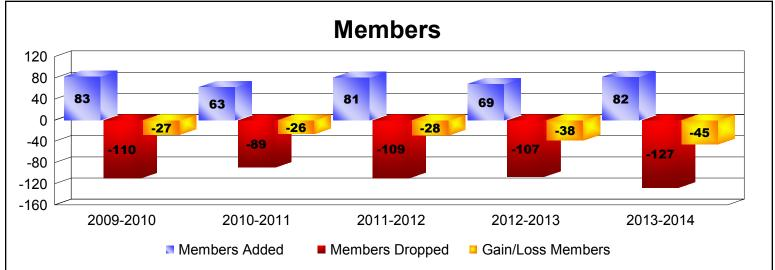
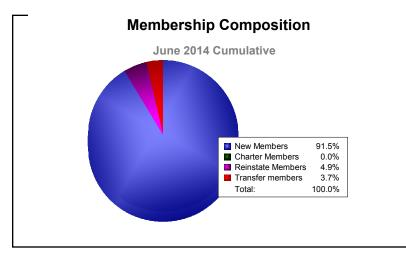
District 24 E

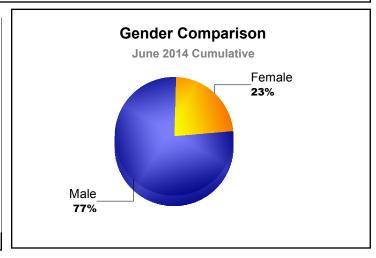
As of June 2014 Cumulative

Year	New Clubs	Dropped Clubs	Gain/ Loss Clubs	New Members	Charter Members	Reinstate Members	Transfer Members	Total Member Added	Total Members Dropped	Gain/ Loss Members
2009-2010	0	0	0	71	0	5	7	83	-110	-27
2010-2011	0	-1	-1	55	0	3	5	63	-89	-26
2011-2012	0	0	0	74	0	0	7	81	-109	-28
2012-2013	0	0	0	65	0	1	3	69	-107	-38
2013-2014	0	0	0	75	0	4	3	82	-127	-45
Average	0	0	0	68	0	3	5	76	-108	-33









MBR0065 Page 1 of 1 9/2/2014 12:32:14PM